

Paper Industry Conveyors

- For Handling
 - Bales
 - Roll
 - Broke



Since 1981

Extreme Duty **Proven Reliability** Low Maintenance **Quick Delivery**

The TITAN Experience -**Expect More**

> 735 Industrial Loop Road New London, WI 54961-2600 Phone: (920) 982-6600 Fax: (920) 982-7750 Toll Free: 1-800-558-3616 Website: www.titanconveyors.com Email: sales@titanconveyors.com

Bale Handling

6" Pitch Hinged Steel Belt Conveyor

- 12,000 load capacity
- Up to 72" Belt Width
- For the toughest handling
- Extra heavy duty 1/4" apron with 4" high 1/4" side wing
- 3/4" diameter axle with heavy duty bushing
- 3" single flange thru hardened metal roller

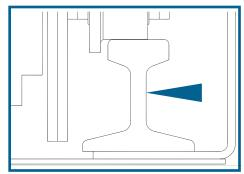


6" Pitch Chain Edge Belt Conveyor

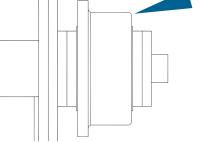
- 12,000# load capacity
- Up to 72" belt width
- Sandwich a heavy duty PVC belt bottom stabilizer bar & square tube welded cleat for strength & performance
- Load is carried on 3" flange rollers and UHMW wear strips to provide large capacity with minimum horsepower requirements



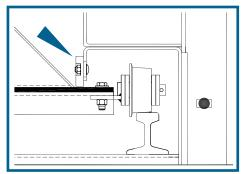




1. H.D. 25# rail track reduces wear factors and improves conveyor integrity.



2. 3" diameter bushed single flanged rollers. Sintered metal composition allows for closer machining tolerance and improves wear factors.



4. H.D. UHMW strips prevent product leakage, maintain clearance tolerance between belt and side rail.





Virgin Bale Handling

Multi-Strand Chain Conveyor

- · Designed for movement of dense product
- · Ideal for bale transfer and de-wiring
- · Accommodates other control or process devices
- · Integrates easily in systems with other conveyors
- Distributes product load evenly



Roll Handling

Chain Driven Live Roller Conveyor

- Ideal for rolls, pallets, skids
- Extreme heavy duty use up to 5,000 lb/ft capacity toatal load up to 27,000 lbs.
- Accumulation, lifts, centering
- Transfers, stops, jack plates for sode or end load/unload
- Curves, turntables
- · Can be mounted on automated guided carts



Slat Conveyor

- Extra heavy duty 7 gauge frame
- 4" or 6" pitch
- formed V, lugs or fixtures available for roll control
- · Accumulation, side loading & unloading available
- Ideal for mounting in a pit flush with the floor

Broke Handling

Slider Bed Conveyors





- Economical choice
- Models available for all widths and load capacity
- Wide range of belt types dependent upon the application
- · Above grade, pit mounted or mounted to your machine
- · Rugged industrial design
- Square head and tail for system assembly
- · Grease sealed bearings and screw take-up
- · Many side rail options available

Roller Bed Conveyor





AUTHORIZED DISTRIBUTOR



735 Industrial Loop Road New London, WI 54961-2600 Phone: (920) 982-6600 Fax: (920) 982-7750 Toll Free: 1-800-558-3616 Website: www.titanconveyors.com Email: sales@titanconveyors.com